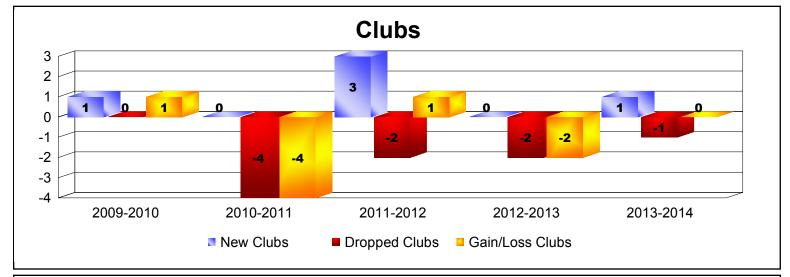
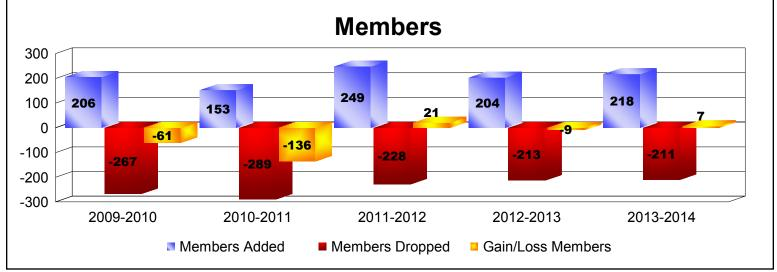
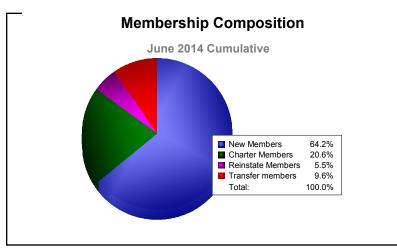
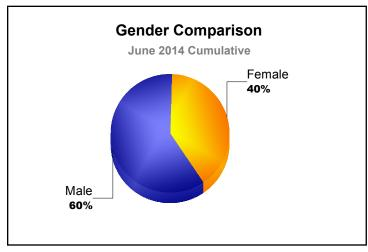
District 4 C4 As of June 2014 Cumulative

Year	New Clubs	Dropped Clubs	Gain/ Loss Clubs	New Members	Charter Members	Reinstate Members	Transfer Members	Total Member Added	Total Members Dropped	Gain/ Loss Members
2009-2010	1	0	1	151	33	17	5	206	-267	-61
2010-2011	0	-4	-4	129	0	13	11	153	-289	-136
2011-2012	3	-2	1	135	94	16	4	249	-228	21
2012-2013	0	-2	-2	187	12	0	5	204	-213	-9
2013-2014	1	-1	0	140	45	12	21	218	-211	7
Average	1	-2	-1	148	37	12	9	206	-242	-36









MBR0065 Page 1 of 1 9/2/2014 12:28:17PM